1N5400 THRU 1N5408

GENERAL PURPOSE PLASTIC RECTIFIER

VOLTAGE:50 TO 1000V CURRENT:3.0A

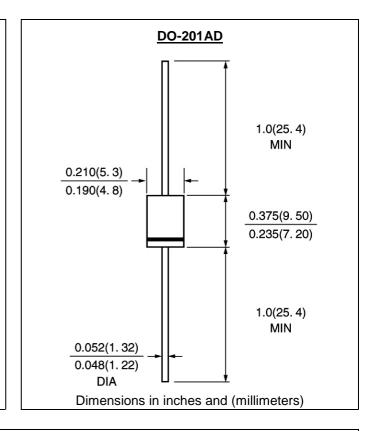


FEATURE

Molded case feature for auto insertion High current capability Low leakage current High surge capability High temperature soldering guaranteed 250°C/10sec/0.375"lead length at 5 lbs tension

MECHANICAL DATA

Terminal:Plated axial leads solderable per
MIL-STD 202E, method 208C
Case:Molded with UL-94 Class V-0 recognized Flame
Retardant Epoxy
Polarity:color band denotes cathode
Mounting position:any



MAXIMUM RATINGS AND ELECTRICAL CHARACTERISTICS

(single-phase, half -wave, 60HZ, resistive or inductive load rating at 25°C, unless otherwise stated, for capacitive load, derate current by 20%)

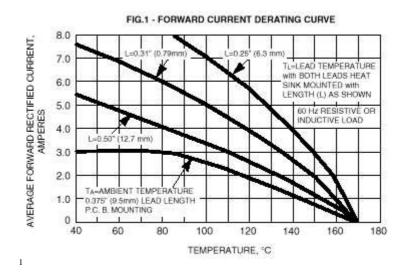
	SYMBOL	1N 5400	1N 5401	1N 5402	1N 5403	1N 5404	1N 5405	1N 5406	1N 5407	1N 5408	units
Maximum Recurrent Peak Reverse Voltage	Vrrm	50	100	200	300	400	500	600	800	1000	V
Maximum RMS Voltage	Vrms	35	70	140	210	280	350	420	560	700	V
Maximum DC blocking Voltage	Vdc	50	100	200	300	400	500	600	800	1000	V
Maximum Average Forward Rectified Current 3/8"lead length at Ta =80°C	If(av)	3.0								А	
Peak Forward Surge Current 8.3ms single Half sine-wave superimposed on rated load	Ifsm	200.0								А	
Maximum Instantaneous Forward Voltage at rated forward current	Vf	1.1								V	
Maximum full load reverse current full cycle at T _L =75°C	Ir(av)	30.0							μΑ		
Maximum DC Reverse Current Ta =25°C at rated DC blocking voltage Ta =150°C	Ir	5.0 500.0								μA μA	
Typical Junction Capacitance (Note 1)	Cj	30.0								pF	
Typical Thermal Resistance (Note 2)	R(ja)	20.0									°C/W
Storage and Operation Junction Temperature	Tstg	-50 to +150								°C	

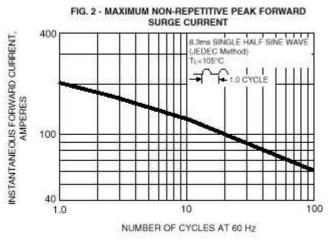
Note:

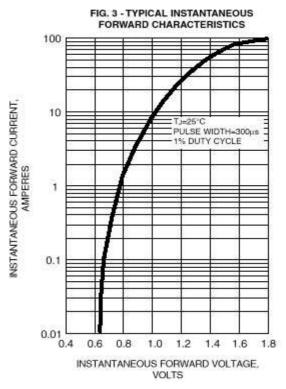
- 1. Measured at 1.0 MHz and applied voltage of 4.0Vdc
- 2. Thermal Resistance from Junction to Ambient at 0.375" lead length, P.C. Board Mounted

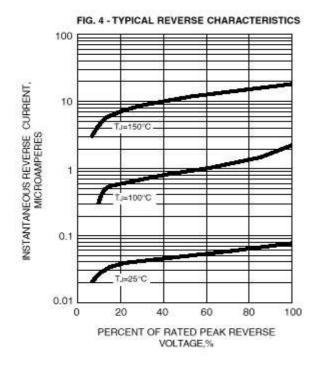
Rev.A5 www.gulfsemi.com

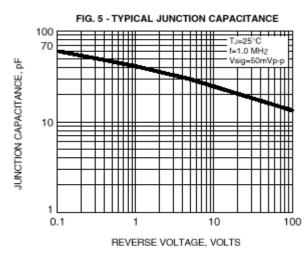
RATINGS AND CHARACTERISTIC CURVES 1N5400 THRU 1N5408

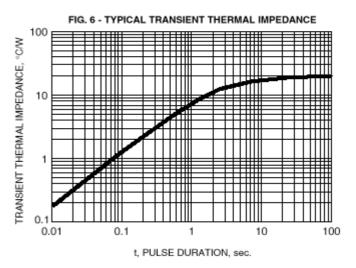












¹ Rev.A5 www.gulfsemi.com